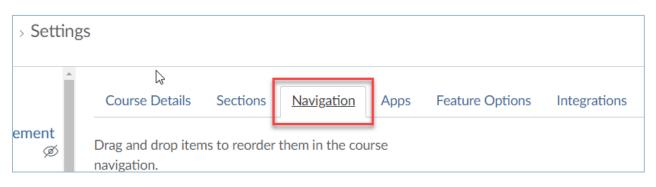


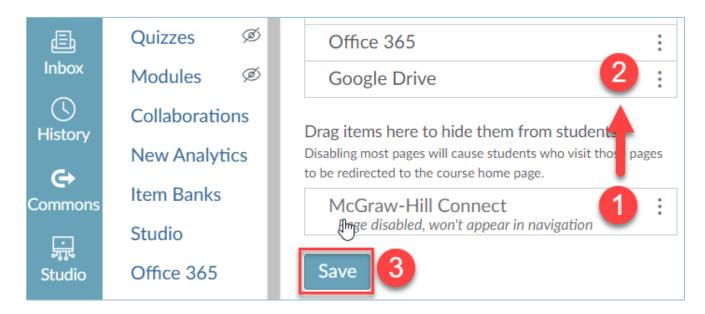
Last updated June 29, 2022

How to Register and Pair McGraw Hill Connect in a Canvas Course

1. From the Canvas Dashboard, select your Accounting Course. On the course navigation (left hand side) click on Settings, and then click on Navigation.




2. Drag the McGraw-Hill Connect from the hidden list to the view list and click Save.



3. The Course Details page will open, scroll down, and click Update Course Details. The McGraw-Hill Connect link will show on the course navigation.



4. Click on McGraw-Hill Connect on the course navigation, and then click on Authorize.

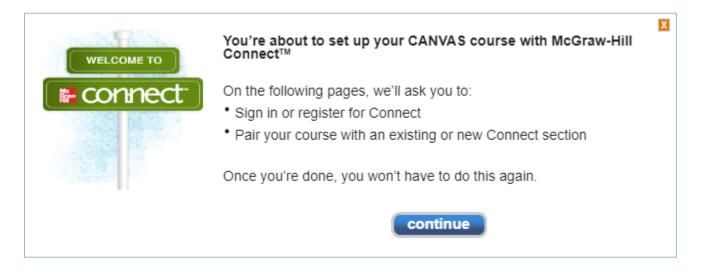


5. Click on Begin to start registering and pairing your class with Connect.

test > McGraw-Hill Connect			
Home	Graw Hill CONNect		
Announcement s Ø	Let's get started by registering and pairing your class with Connect. You'll only have to pair your class once.		
McGraw-Hill Connect	Begin		



NOTE: This is a onetime connection.



6. Sign in with your Connect/McGraw Hill account credentials.

Pair your course with Connect	
📰 connect 🔅 canvas	Sign in with your Connect / McGraw-Hill account
Sign In Once Access Connect when you sign in to CANVAS.	Email address:
Your Assignments In One Place Post Connect assignments for students along with your other CANVAS assignments.	example: joe@email.com Password:
Grading Made Easy Relax, your Connect scores will automatically appear in the CANVAS Grade Center.	I forgot my password SIGN IN Sign in with your regular email address, NOT your institution login.
	Register for a Connect account

HOUSTON INDEPENDENT SCHOOL DISTRICT

Hattie Mae White Educational Support Center • 4400 West 18th Street • Houston, Texas 77092-8501 www.HoustonISD.org/InsTech • www.twitter.com/hisd_inst_tech



7. Select "A section in an existing Connect course".

Hi, V !			
Pair your course with Connect			
Your CANVAS Course			
pair with 🚹 :			
 A section in a new Connect course 			
A section in an existing Connect course			

8. Select Glencoe Accounting and click Save.





9. Click on Return to CANVAS.

🛚 connect' 🔅 canvas		
pair your course with Connect		
you're done!		
CANVAS Your CANVAS Course	Connect Glencoe Accounting (Glencoe Accounting)	
Return to CANVAS	go to section home page	
Once you unpair a section, the links to Connect assignments that have already been deployed to your CANVAS course will no longer work.		

IMPORTANT: Students must be provided with an access code to view their textbooks. The access code will be emailed to you from instech@houstonisd.org. If you do not receive an email by Friday prior to the start of the school year, please, email instech@houstonisd.org.